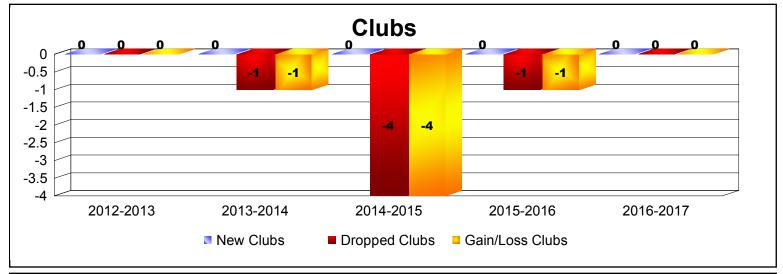
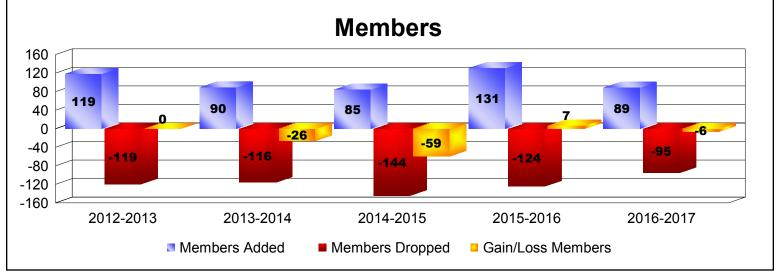
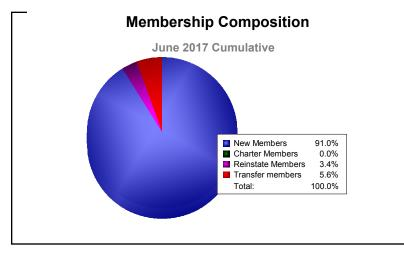
District 105 E

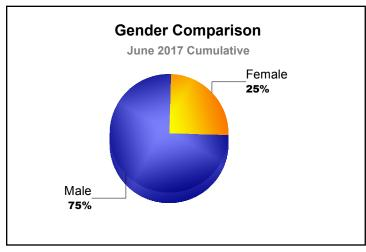
As of June 2017 Cumulative

Year	New Clubs	Dropped Clubs	Gain/ Loss Clubs	New Members	Charter Members	Reinstate Members	Transfer Members	Total Member Added	Total Members Dropped	Gain/ Loss Members
2012-2013	0	0	0	111	1	2	5	119	-119	0
2013-2014	0	-1	-1	79	1	4	6	90	-116	-26
2014-2015	0	-4	-4	72	1	1	11	85	-144	-59
2015-2016	0	-1	-1	115	2	1	13	131	-124	7
2016-2017	0	0	0	81	0	3	5	89	-95	-6
Average	0	-1	-1	92	1	2	8	103	-120	-17









MBR0065 Page 1 of 1 7/21/2017 12:53:26PM